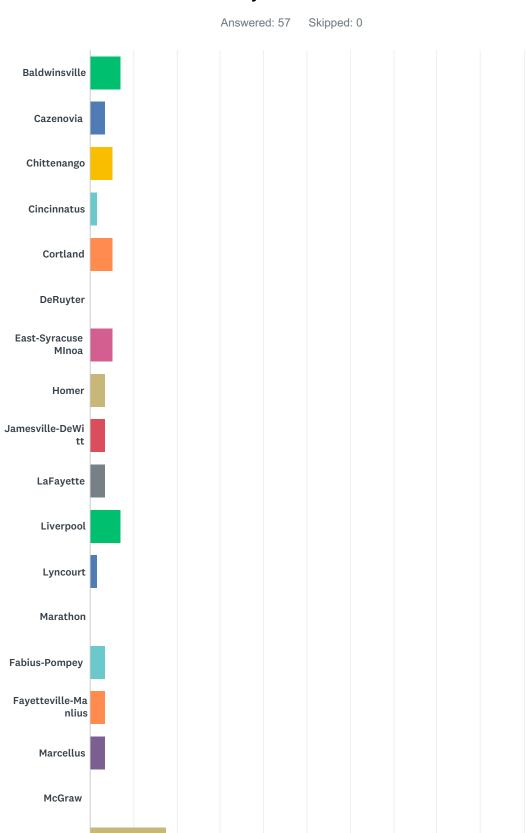
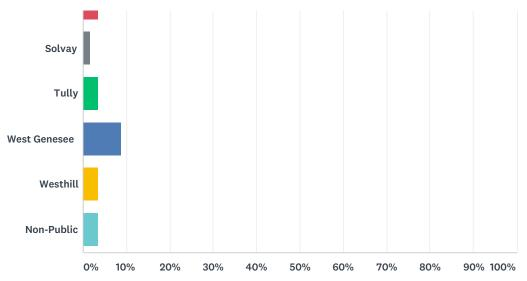
North Syracuse

Onondaga

#### Q1 Choose your school district:





Baldwinsville         7.02%         4           Cazenovia         3.51%         2           Chittenango         5.26%         3           Cincinnatus         1.75%         1           Cortland         5.26%         3           DeRuyter         0.00%         0           East-Syracuse Minoa         5.26%         3           Homer         3.51%         2           Jamesville-DeWitt         3.51%         2           Lisepette         3.51%         2           Lyrocur         1.75%         4           Marathon         0.00%         0           Fabius-Pompey         3.51%         2           Fayetteville-Manlius         3.51%         2           Marcellus         3.51%         2           McGraw         0.00%         0           North Syracuse         1.75%         1           Onondaga         3.51%         2           Solvay         1.75%         1           Tully         3.51%         2           West Genesee         8.77%         5           Westhill         3.51%         2	ANSWER CHOICES	RESPONSES	
Chittenango         5.26%         3           Cincinnatus         1.75%         1           Cortland         5.26%         3           DeRuyter         0.00%         0           East-Syracuse Minoa         5.26%         3           Homer         3.51%         2           Jamesville-DeWitt         3.51%         2           LaFayette         3.51%         2           Liverpool         7.02%         4           Lyncourt         1.75%         1           Marathon         0.00%         0           Fabius-Pompey         3.51%         2           Fayetteville-Manlius         3.51%         2           McGraw         0.00%         0           North Syracuse         17.54%         10           Onondaga         3.51%         2           Solvay         1.75%         1           Tully         3.51%         2           West Genesee         8.77%         5	Baldwinsville	7.02%	4
Cincinnatus         1.75%         1           Cortland         5.26%         3           DeRuyter         0.00%         0           East-Syracuse Minoa         5.26%         3           Homer         3.51%         2           Jamesville-DeWitt         3.51%         2           LaFayette         3.51%         2           Liverpool         7.02%         4           Lyncourt         1.75%         1           Marathon         0.00%         0           Fabius-Pompey         3.51%         2           Fayetteville-Manilus         3.51%         2           McGraw         0.00%         0           North Syracuse         17.54%         10           Onondaga         3.51%         2           Solvay         1.75%         1           Tully         3.51%         2           West Genesee         8.77%         5.77%         5.77%	Cazenovia	3.51%	2
Cortland         5.26%         3           DeRuyter         0.00%         0           East-Syracuse Minoa         5.26%         3           Homer         3.51%         2           Jamesville-DeWitt         3.51%         2           LaFayette         3.51%         2           Liverpool         7.02%         4           Lyncourt         1.75%         1           Marathon         0.00%         0           Fabius-Pompey         3.51%         2           Fayetteville-Manilus         3.51%         2           McGraw         0.00%         0           North Syracuse         17.54%         10           Onondaga         3.51%         2           Solvay         1.75%         1           Tully         3.51%         2           West Genesee         8.77%         5	Chittenango	5.26%	3
DeRuyter         0.00%         0           East-Syracuse Minoa         5.26%         3           Homer         3.51%         2           Jamesville-DeWitt         3.51%         2           LaFayette         3.51%         2           Liverpool         7.02%         4           Lyncourt         1.75%         1           Marathon         0.00%         0           Fabius-Pompey         3.51%         2           Fayetteville-Manilus         3.51%         2           Marcellus         3.51%         2           MocGraw         0.00%         0           North Syracuse         17.54%         10           Onondaga         3.51%         2           Solvay         1.75%         1           Tully         3.51%         2           West Genesee         8.77%         5	Cincinnatus	1.75%	1
East-Syracuse Minoa 5.26% 3 Homer 3.51% 2 Jamesville-DeWitt 3.51% 2 LaFayette 3.51% 2 Liverpool 7.02% 4 Lyncourt 1.75% 1 Marathon 0.00% 0 Fabius-Pompey 3.51% 2 Fayetteville-Manlius 3.51% 2 Marcellus 3.51% 2 MrcGraw 0.00% 0 North Syracuse 17.54% 10 Onondaga 3.51% 10 Conondaga 3.51% 10 Solvay 1.75% 1 Tully 3.51% 1 East-Syracuse 1.75% 1 Tully 3.51% 2 West Genesee 5.77% 5.75% 1 East-Syracuse 1.75% 1 Tully 3.51% 2 East-Syracuse 1.75% 1 Tully 3.51% 2 East-Syracuse 1.75% 1 East-Syracuse 1 East-Syracuse 1.75% 1 East-Syracuse 1 East-Syracuse 1.75% 1 East-Syracuse 1 E	Cortland	5.26%	3
Homer         3.51%         2           Jamesville-DeWitt         3.51%         2           LaFayette         3.51%         2           Liverpool         7.02%         4           Lyncourt         1.75%         1           Marathon         0.00%         0           Fabius-Pompey         3.51%         2           Fayetteville-Manlius         3.51%         2           McGraw         0.00%         0           North Syracuse         17.54%         10           Onondaga         3.51%         2           Solvay         1.75%         1           Tully         3.51%         2           West Genesee         8.77%         5	DeRuyter	0.00%	0
Jamesville-DeWitt       3.51%       2         LaFayette       3.51%       2         Liverpool       7.02%       4         Lyncourt       1.75%       1         Marathon       0.00%       0         Fabius-Pompey       3.51%       2         Fayetteville-Manlius       3.51%       2         McGraw       0.00%       0         North Syracuse       17.54%       10         Onondaga       3.51%       2         Solvay       1.75%       1         Tully       3.51%       2         West Genesee       8.77%       5	East-Syracuse MInoa	5.26%	3
LaFayette         3.51%         2           Liverpool         7.02%         4           Lyncourt         1.75%         1           Marathon         0.00%         0           Fabius-Pompey         3.51%         2           Fayetteville-Manlius         3.51%         2           Marcellus         3.51%         2           McGraw         0.00%         0           North Syracuse         17.54%         10           Onondaga         3.51%         2           Solvay         1.75%         1           Tully         3.51%         2           West Genesee         8.77%         5	Homer	3.51%	2
Liverpool         7.02%         4           Lyncourt         1.75%         1           Marathon         0.00%         0           Fabius-Pompey         3.51%         2           Fayetteville-Manlius         3.51%         2           Marcellus         3.51%         2           McGraw         0.00%         0           North Syracuse         17.54%         10           Onondaga         3.51%         2           Solvay         1.75%         1           Tully         3.51%         2           West Genesee         8.77%         5	Jamesville-DeWitt	3.51%	2
Lyncourt       1.75%       1         Marathon       0.00%       0         Fabius-Pompey       3.51%       2         Fayetteville-Manlius       3.51%       2         Marcellus       3.51%       2         McGraw       0.00%       0         North Syracuse       17.54%       10         Onondaga       3.51%       2         Solvay       1.75%       1         Tully       3.51%       2         West Genesee       8.77%       5	LaFayette	3.51%	2
Marathon       0.00%       0         Fabius-Pompey       3.51%       2         Fayetteville-Manlius       3.51%       2         Marcellus       3.51%       2         McGraw       0.00%       0         North Syracuse       17.54%       10         Onondaga       3.51%       2         Solvay       1.75%       1         Tully       3.51%       2         West Genesee       8.77%       5	Liverpool	7.02%	4
Fabius-Pompey       3.51%       2         Fayetteville-Manlius       3.51%       2         Marcellus       3.51%       2         McGraw       0.00%       0         North Syracuse       17.54%       10         Onondaga       3.51%       2         Solvay       1.75%       1         Tully       3.51%       2         West Genesee       8.77%       5	Lyncourt	1.75%	1
Fayetteville-Manlius       3.51%       2         Marcellus       3.51%       2         McGraw       0.00%       0         North Syracuse       17.54%       10         Onondaga       3.51%       2         Solvay       1.75%       1         Tully       3.51%       2         West Genesee       8.77%       5	Marathon	0.00%	0
Marcellus       3.51%       2         McGraw       0.00%       0         North Syracuse       17.54%       10         Onondaga       3.51%       2         Solvay       1.75%       1         Tully       3.51%       2         West Genesee       8.77%       5	Fabius-Pompey	3.51%	2
McGraw         0.00%         0           North Syracuse         17.54%         10           Onondaga         3.51%         2           Solvay         1.75%         1           Tully         3.51%         2           West Genesee         8.77%         5	Fayetteville-Manlius	3.51%	2
North Syracuse       17.54%       10         Onondaga       3.51%       2         Solvay       1.75%       1         Tully       3.51%       2         West Genesee       8.77%       5	Marcellus	3.51%	2
Onondaga       3.51%       2         Solvay       1.75%       1         Tully       3.51%       2         West Genesee       8.77%       5	McGraw	0.00%	0
Solvay         1.75%         1           Tully         3.51%         2           West Genesee         8.77%         5	North Syracuse	17.54%	10
Tully         3.51%         2           West Genesee         8.77%         5	Onondaga	3.51%	2
West Genesee 8.77% 5	Solvay	1.75%	1
	Tully	3.51%	2
Westhill 3.51% 2	West Genesee	8.77%	5
	Westhill	3.51%	2

2018 SLS Annual Survey		SurveyMonkey
Non-Public	3.51%	2
TOTAL		57

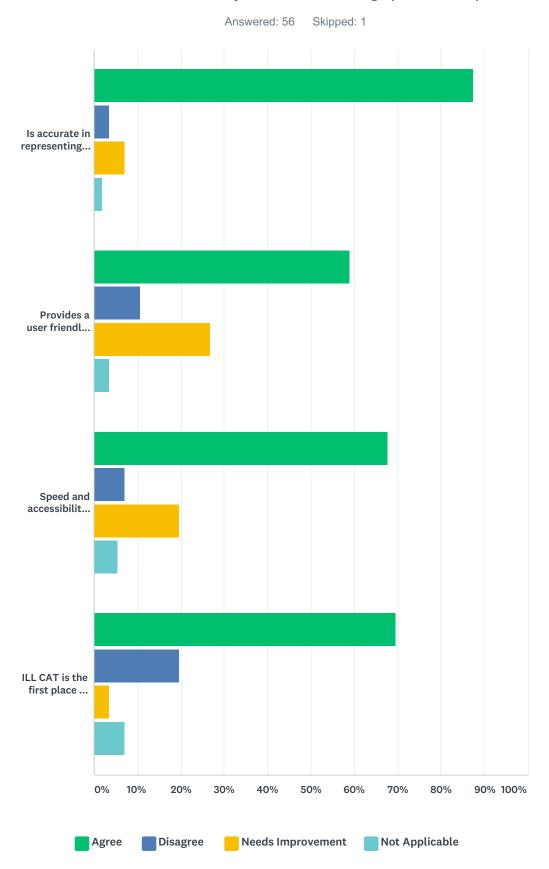
## Q2 Your building(s) enrollment

Answered: 57 Skipped: 0

### Q3 Grade level(s)

Answered: 57 Skipped: 0

#### Q4 Inter-library Loan Catalog (ILL CAT)

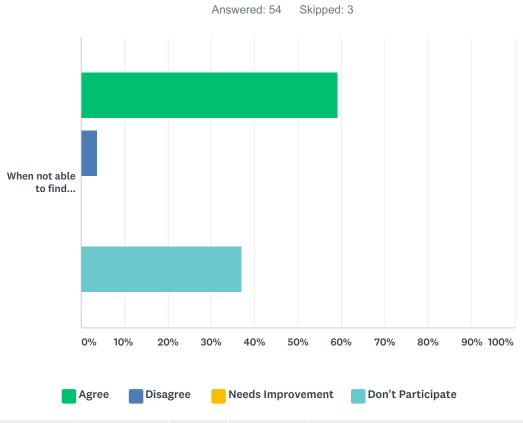


	AGREE	DISAGREE	NEEDS IMPROVEMENT	NOT APPLICABLE	TOTAL
Is accurate in representing my school library collection based on the most recent extract	87.50% 49	3.57% 2	7.14% 4	1.79% 1	56
Provides a user friendly means for transmitting school-to-school ILL	58.93% 33	10.71%	26.79% 15	3.57% 2	56
Speed and accessibility of ILL CAT is appropriate for my needs	67.86% 38	7.14% 4	19.64% 11	5.36% 3	56
ILL CAT is the first place I look for materials not in my own collection	69.64% 39	19.64% 11	3.57% 2	7.14% 4	56

#### Q5 Comments about ILL CAT

Answered: 29 Skipped: 28

## Q6 Expanded Interlibrary Loan (EILL)



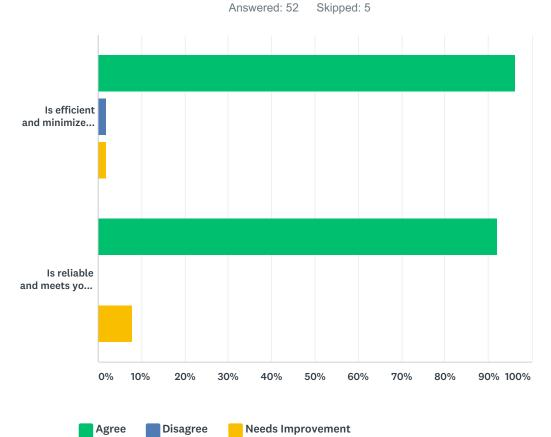
	AGREE	DISAGREE	NEEDS IMPROVEMENT	DON'T PARTICIPATE	TOTAL
When not able to find difficult material I use	59.26%	3.70%	0.00%	37.04%	
EILL	32	2	0	20	54

### Q7 Comments about Expanded Interlibrary Loan

Answered: 16 Skipped: 41

### **Q8 Delivery System**



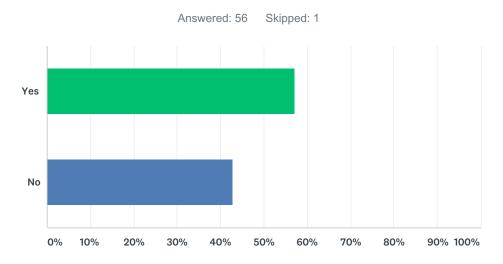


	AGREE	DISAGREE	NEEDS IMPROVEMENT	TOTAL
Is efficient and minimizes time in getting materials where they need to be	96.15% 50	1.92% 1	1.92% 1	52
Is reliable and meets your needs in delivering curricular resources	92.00%	0.00%	8.00% 4	50

### Q9 Comments about the Delivery System

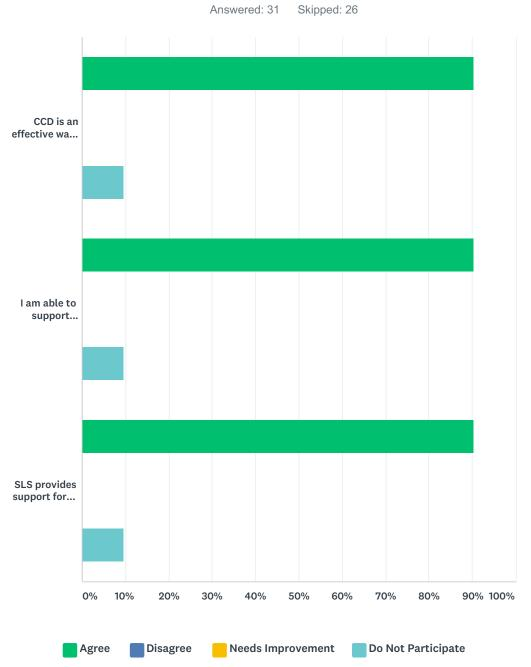
Answered: 6 Skipped: 51

# Q10 Does your district participate in Cooperative Collection Development (CCD)?



ANSWER CHOICES	RESPONSES	
Yes	57.14%	32
No	42.86%	24
TOTAL		56

#### Q11 Cooperative Collection Development (CCD)

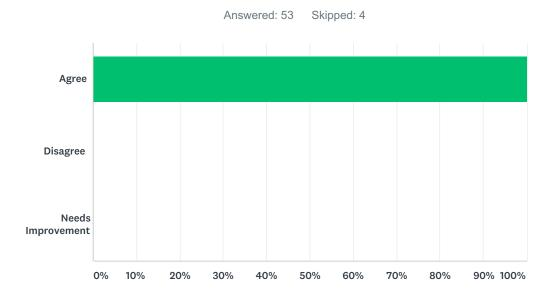


	AGREE	DISAGREE	NEEDS IMPROVEMENT	DO NOT PARTICIPATE	TOTAL
CCD is an effective way for me to acquire materials in a specific subject area for my school	90.32% 28	0.00%	0.00%	9.68% 3	31
I am able to support instruction and research with the content specific resources purchased through the CCD CoSer	90.32% 28	0.00%	0.00%	9.68% 3	31
SLS provides support for development, maintenance and use of CCD Collections	90.32% 28	0.00%	0.00%	9.68%	31

#### Q12 Comments about CCD

Answered: 6 Skipped: 51

# Q13 SLS provides me with resources, professional development, and support in meeting the needs of all learners in my building

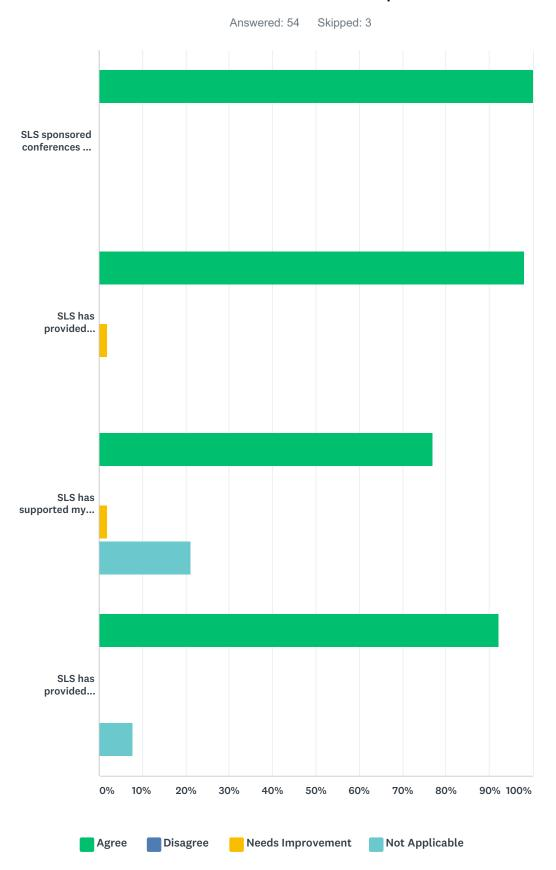


ANSWER CHOICES	RESPONSES	
Agree	100.00%	53
Disagree	0.00%	0
Needs Improvement	0.00%	0
TOTAL		53

### Q14 Comments on Special Client Groups

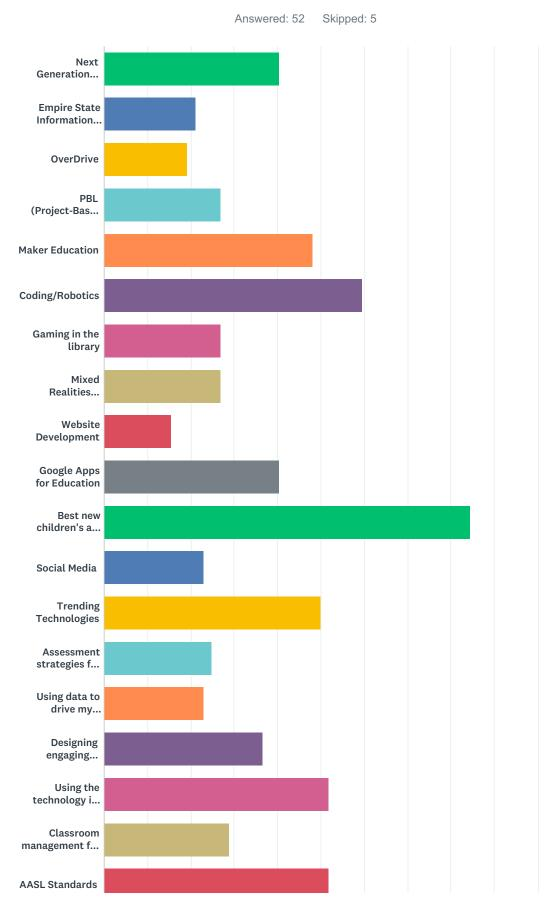
Answered: 7 Skipped: 50

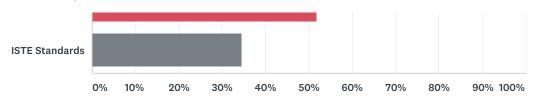
#### **Q15 Professional Development**



	AGREE	DISAGREE	NEEDS IMPROVEMENT	NOT APPLICABLE	TOTAL
SLS sponsored conferences and training sessions support my professional growth	100.00% 54	0.00%	0.00%	0.00%	54
SLS has provided collaborative professional development opportunities between school librarians and both content and classroom teachers	98.11% 52	0.00%	1.89% 1	0.00%	53
SLS has supported my attendance at regional, state and national conferences through SLS grant funding	76.92% 40	0.00%	1.92% 1	21.15% 11	52
SLS has provided opportunities to become an educational leader in my building	92.16% 47	0.00%	0.00%	7.84% 4	51

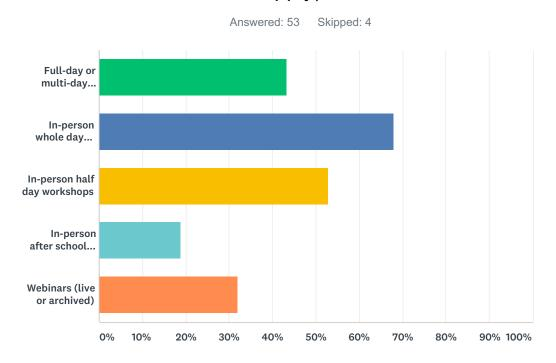
### Q16 I would attend Professional Development on:





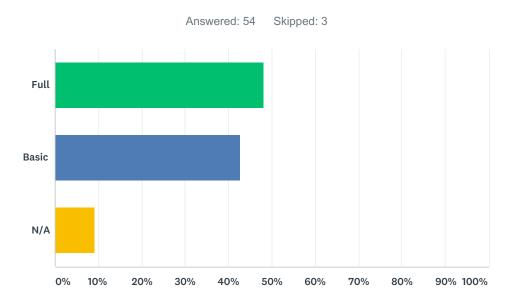
ANSWER CHOICES	RESPONSES	
Next Generation Learning Standards: Science, Social Studies, ELA, Math and Fine Arts	40.38%	21
Empire State Information Fluency Continuum	21.15%	11
OverDrive	19.23%	10
PBL (Project-Based learning)	26.92%	14
Maker Education	48.08%	25
Coding/Robotics	59.62%	31
Gaming in the library	26.92%	14
Mixed Realities (AR/VR/MR)	26.92%	14
Website Development	15.38%	8
Google Apps for Education	40.38%	21
Best new children's and young adult books	84.62%	44
Social Media	23.08%	12
Trending Technologies	50.00%	26
Assessment strategies for student learning	25.00%	13
Using data to drive my instruction	23.08%	12
Designing engaging lessons	36.54%	19
Using the technology in my library/school more effectively	51.92%	27
Classroom management for librarians	28.85%	15
AASL Standards	51.92%	27
ISTE Standards	34.62%	18
Total Respondents: 52		

# Q17 My preferred method of professional development is (check all that apply):



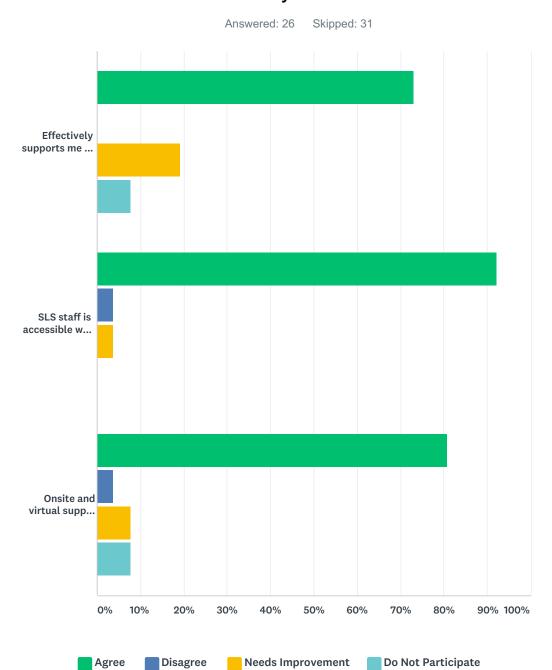
ANSWER CHOICES	RESPONSES	
Full-day or multi-day conferences	43.40%	23
In-person whole day workshops	67.92%	36
In-person half day workshops	52.83%	28
In-person after school workshops	18.87%	10
Webinars (live or archived)	32.08%	17
Total Respondents: 53		

## Q18 What level of support do you receive through the Library Automation CoSer?



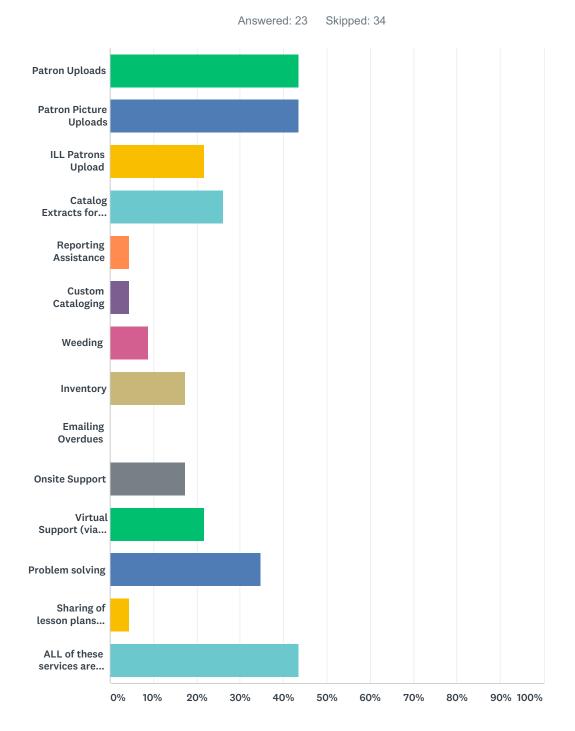
ANSWER CHOICES	RESPONSES	
Full	48.15%	26
Basic	42.59%	23
N/A	9.26%	5
TOTAL		54

#### **Q19 Library Automation**



	AGREE	DISAGREE	NEEDS IMPROVEMENT	DO NOT PARTICIPATE	TOTAL
Effectively supports me and my staff through various training opportunities	73.08% 19	0.00%	19.23% 5	7.69% 2	26
SLS staff is accessible when information and/or services are requested	92.31% 24	3.85% 1	3.85% 1	0.00% 0	26
Onsite and virtual support continues to meet my automation support needs	80.77% 21	3.85% 1	7.69% 2	7.69% 2	26

#### Q20 The most beneficial services to me are: (click all that apply)



ANSWER CHOICES	RESPONSES	
Patron Uploads	43.48%	10
Patron Picture Uploads	43.48%	10
ILL Patrons Upload	21.74%	5
Catalog Extracts for Union	26.09%	6
Reporting Assistance	4.35%	1

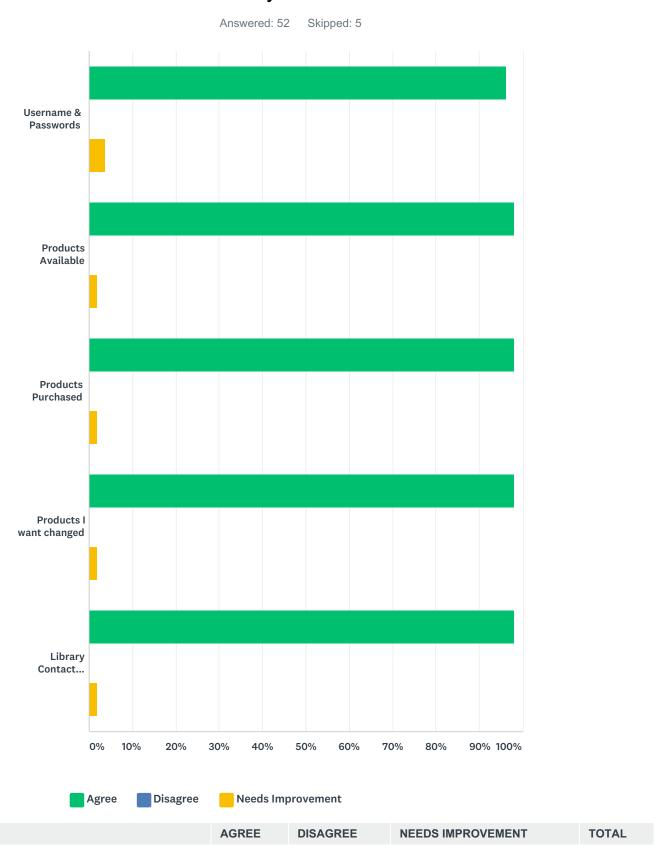
•		
Custom Cataloging	4.35%	1
Weeding	8.70%	2
Inventory	17.39%	4
Emailing Overdues	0.00%	0
Onsite Support	17.39%	4
Virtual Support (via TeamViewer)	21.74%	5
Problem solving	34.78%	8
Sharing of lesson plans & ideas used elsewhere	4.35%	1
ALL of these services are important to me	43.48%	10
Total Respondents: 23		

SurveyMonkey

### **Q21 Comments about Library Automation**

Answered: 9 Skipped: 48

# Q22 Online - The Library Resource Management page provides accurate and easy access to:

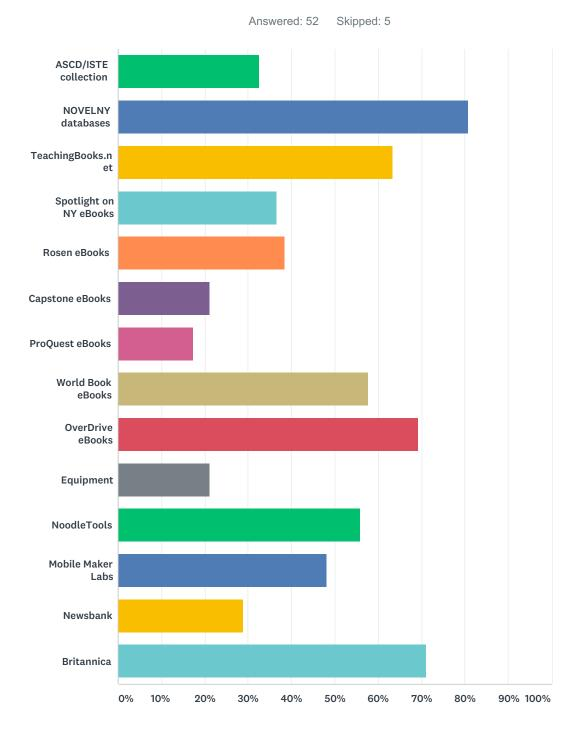


2018 SLS Annual Survey			SurveyMor		
Username & Passwords	96.15%	0.00%	3.85%		
	50	0	2	52	
Products Available	98.08%	0.00%	1.92%		
	51	0	1	52	
Products Purchased	98.08%	0.00%	1.92%		
	51	0	1	52	
Products I want changed	98.08%	0.00%	1.92%		
	51	0	1	52	
Library Contact Information (for Directory)	98.04%	0.00%	1.96%		
•	50	0	1	51	

### Q23 Comments for Online/Library Resources Management page

Answered: 7 Skipped: 50

# Q24 My staff and/or I use and consider access to the following regional resources provided thru SLS to be valuable:



ANSWER CHOICES	RESPONSES	
ASCD/ISTE collection	32.69%	17
NOVELNY databases	80.77%	42
TeachingBooks.net	63.46%	33
Spotlight on NY eBooks	36.54%	19

2018 SLS Annual Survey		SurveyMonkey
Rosen eBooks	38.46%	20
Capstone eBooks	21.15%	11
ProQuest eBooks	17.31%	9
World Book eBooks	57.69%	30
OverDrive eBooks	69.23%	36
Equipment	21.15%	11
NoodleTools	55.77%	29
Mobile Maker Labs	48.08%	25
Newsbank	28.85%	15

Britannica

Total Respondents: 52

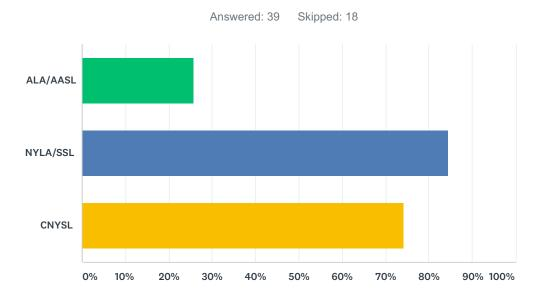
71.15%

37

#### Q25 Please share your thoughts on the Mobile Maker Lab Program.

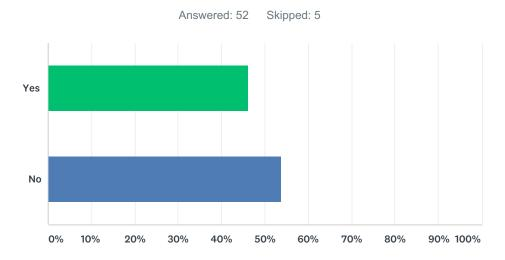
Answered: 21 Skipped: 36

## Q26 Please indicate the organizations to which you belong.



ANSWER CHOICES	RESPONSES	
ALA/AASL	25.64%	10
NYLA/SSL	84.62%	33
CNYSL	74.36%	29
Total Respondents: 39		

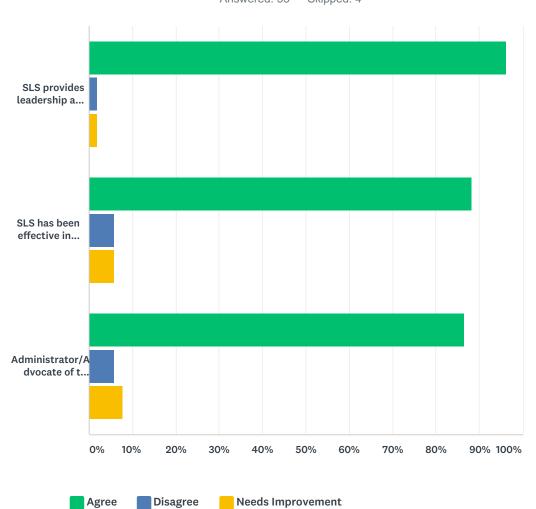
# Q27 I have presented to the leadership in my district on the ways in which my library program has impacted student achievement.



ANSWER CHOICES	RESPONSES	
Yes	46.15%	24
No	53.85%	28
TOTAL		52

#### **Q28 School Library System Services**



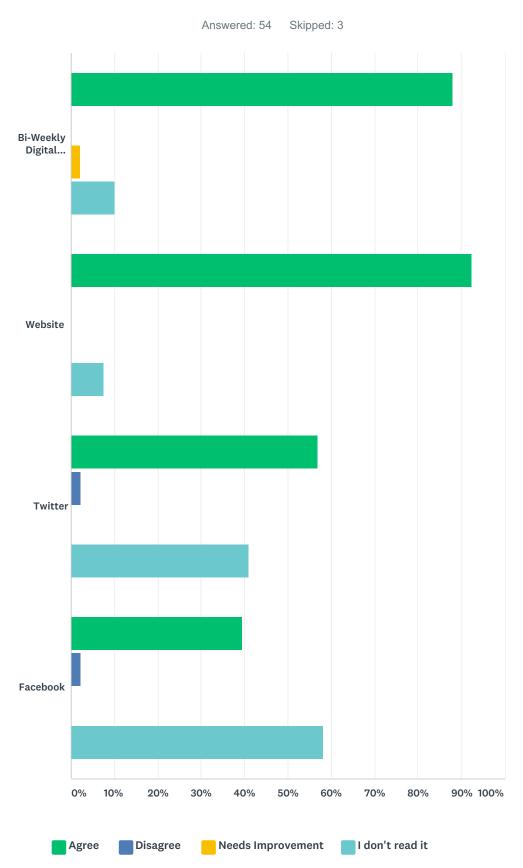


	AGREE	DISAGREE	NEEDS IMPROVEMENT	TOTAL
SLS provides leadership and advocacy on the local, regional, state and national level.	96.15% 50	1.92% 1	1.92% 1	52
SLS has been effective in increasing school district administrators' awareness of the value of school library programs	88.24% 45	5.88% 3	5.88% 3	51
Administrator/Advocate of the Year Award is an effective way to increase district administrators' awareness of the impact of school library programs on student learning	86.54% 45	5.77% 3	7.69% 4	52

### Q29 Comments on School Library System's Services

Answered: 11 Skipped: 46

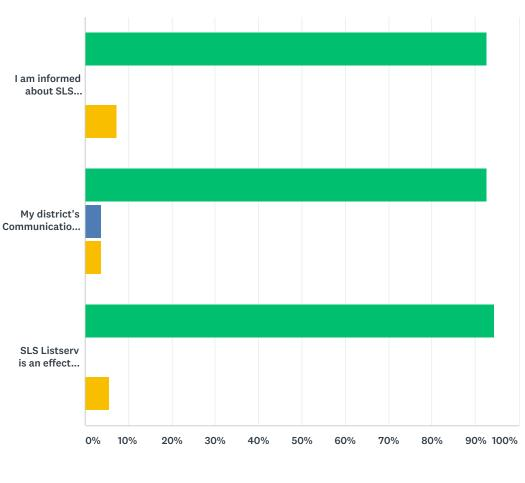
### Q30 The following types of communications are a valuable way to receive information:



	AGREE	DISAGREE	NEEDS IMPROVEMENT	I DON'T READ IT	TOTAL
Bi-Weekly Digital Newsletter	88.00%	0.00%	2.00%	10.00%	
	44	0	1	5	50
Website	92.45%	0.00%	0.00%	7.55%	
	49	0	0	4	53
Twitter	56.82%	2.27%	0.00%	40.91%	
	25	1	0	18	44
Facebook	39.53%	2.33%	0.00%	58.14%	
	17	1	0	25	43

#### Q31 Communication





Agree	Disagree	Needs Improvement

	AGREE	DISAGREE	NEEDS IMPROVEMENT	TOTAL
I am informed about SLS sponsored activities, workshops, and training opportunities	92.59% 50	0.00%	7.41% 4	54
My district's Communication Coordinator or Council Member effectively shares information from the Communication Coordinator meetings	92.59% 50	3.70% 2	3.70% 2	54
SLS Listserv is an effective means of communication among the member librarians	94.44% 51	0.00%	5.56% 3	54

#### Q32 Comments about SLS communication

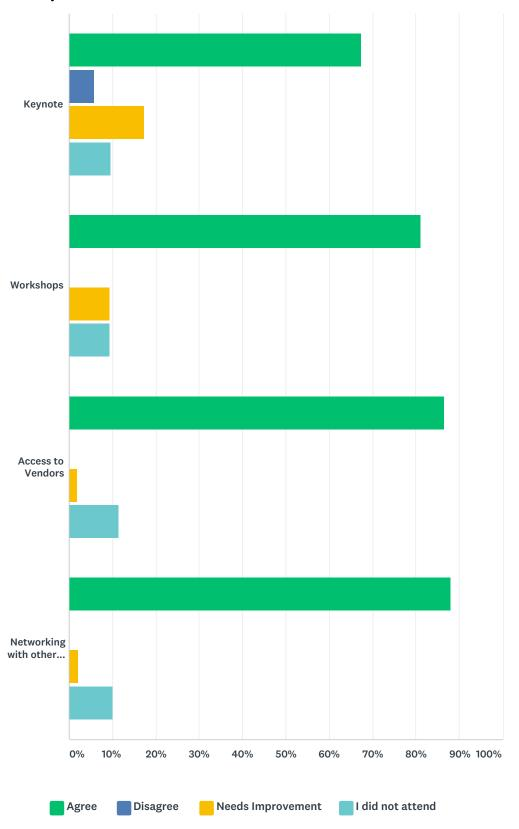
Answered: 5 Skipped: 52

Q33 The Collaborative Annual Fall Conference with TST, Cayuga Onondaga and CiTi BOCES is a good example of cooperative ventures with other libraries and library systems. Please rate the elements of the conference.

Answered: 53 Skipped: 4

2018 SLS Annual Survey

SurveyMonkey



	AGREE	DISAGREE	NEEDS IMPROVEMENT	I DID NOT ATTEND	TOTAL
Keynote	67.31% 35	5.77% 3	17.31% 9	9.62% 5	52
Workshops	81.13% 43	0.00% 0	9.43% 5	9.43% 5	53

2018 SLS Annual Survey

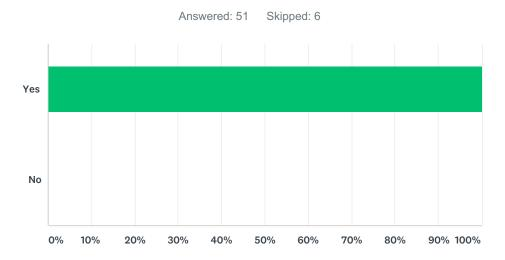
Access to Vendors	86.54% 45	0.00%	1.92% 1	11.54% 6	52
Networking with other librarians across systems	88.00%	0.00%	2.00%	10.00%	
	44	0	1	5	50

SurveyMonkey

#### Q34 Comments about Fall Conference

Answered: 10 Skipped: 47

## Q35 SLS provides valuable information about conferences and workshops across NYS. (Webinars, events hosted at other BOCES or organizations, etc.)



ANSWER CHOICES	RESPONSES	
Yes	100.00%	51
No	0.00%	0
TOTAL		51

# Q36 Have you, or do you plan to, implement any new programs/technologies or instructional practices that might require additional SLS support? Please share.

Answered: 21 Skipped: 36

Q37 If you any ideas, suggestions or concerns. Please comment below.

Answered: 5 Skipped: 52