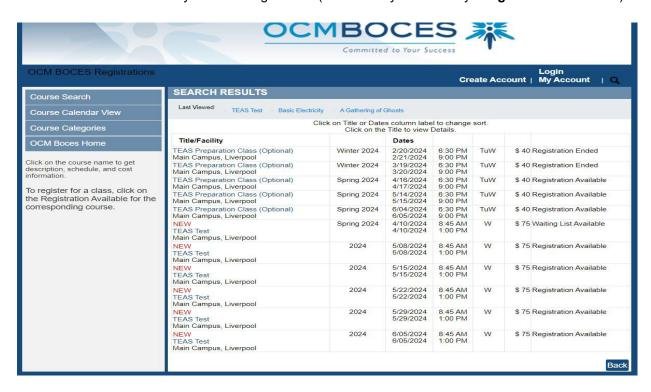
Here's a link to the admission page to register and make your payment for the TEAS.

1. Go to step 1 and click on the TEAS test link. Make sure you save and submit your ISRF before you start :

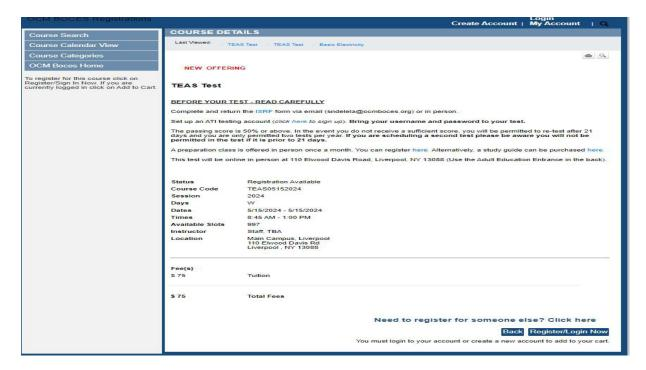
2. Search for TEAS test:



3. Pick an available date for your exam registration (Choose only where it says Registration Available):



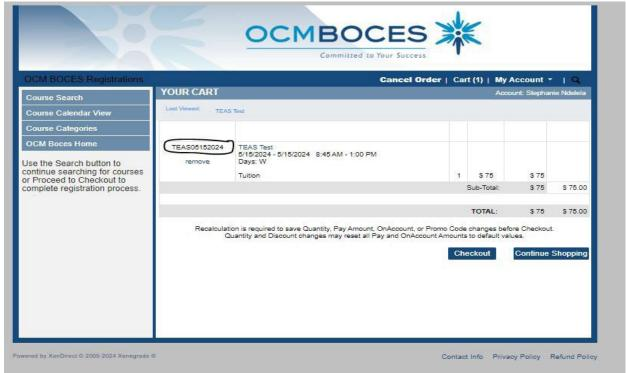
4. Read the instructions thoroughly and follow them accurately before you register. **You must fill out the ISRF form and return to sndelela@ocmboces.org. Then click "Register/ Login Now" to move forward:**



- 5. Create an account to proceed. Sign in if you already have one.
- 6. Back to the registration page. Scroll down and click on "Add to Cart" at the bottom of the page:



7. Before you check out, make sure to copy the name of the class. Example: TEAS05152024. It's your Tracking/ Catalog code:



7. Paste the class code in the Tracking / Catalog code box. Tell us where you heard about us, then click on " Next."



8. Enter your payment information, then follow the prompt until you're done.

I hope this helps!