# Astronomy K-1 Kit #60 - #61

# Black Line Masters

Revised June 2002 Logo: revision June 2008 OCM BOCES Science Center

## Patterns of Motion:


What is the pattern of the "swing" motion?



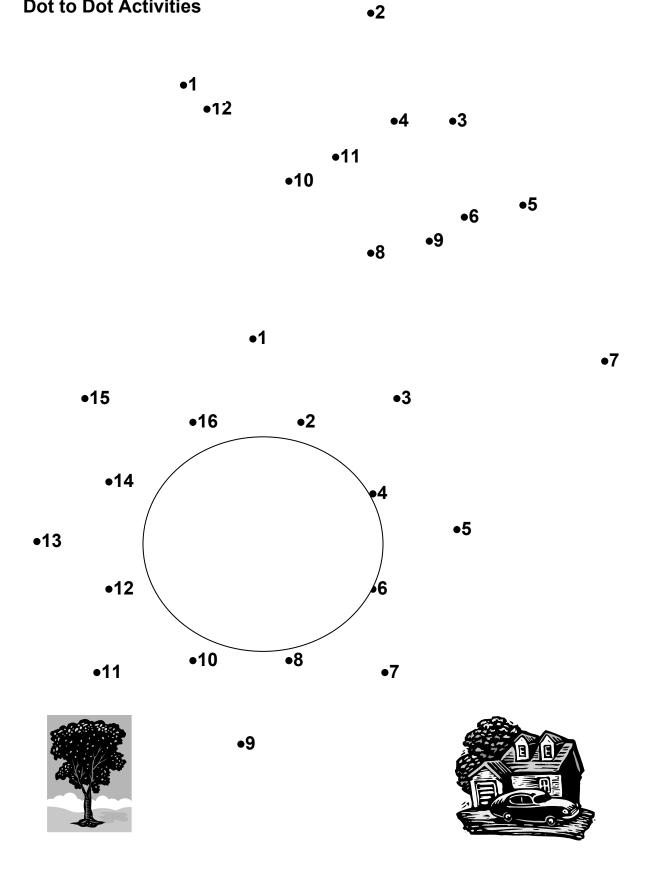
What is the pattern of motion of the top?




Daily Pattern of Motion: Does your School Bus have a daily route?




#### **Dot to Dot Activities**




**Object Patterns:** Outline each of the shape patterns. What is your favorite shape pattern? Color it.



### **Star Pattern Sheet**

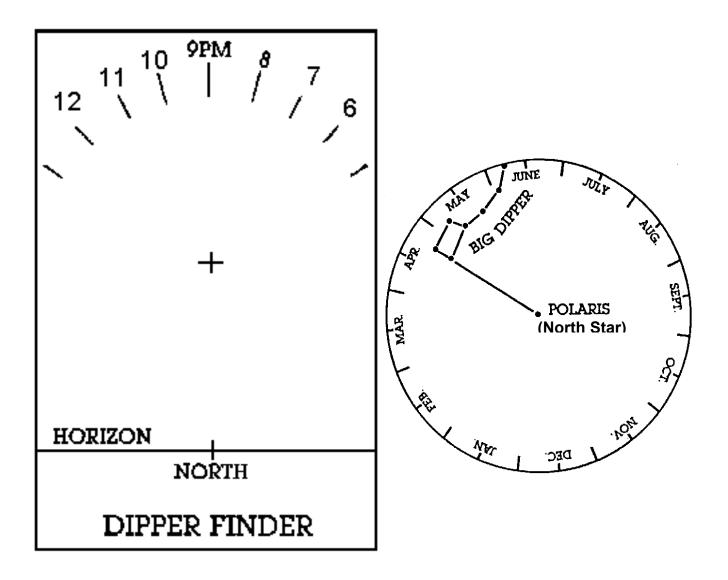




#### **Dipper Finder 1**

The Dipper Finder will show you the correct position of the Big Dipper at any hour for any month throughout out the year.

- 1. Cut out the circle and rectangle.
- 2. Place the circle on top of the rectangle and fasten with brad through the North Star (Polaris).
- 3. Set the month to the correct time and then go outside and find the Big Dipper by facing North and holding the Dipper Finder over head.



#### **Dipper Finder 2**

The Dipper Finder will show you the correct position of the Big Dipper and Little Dipper at any hour for any month throughout out the year.

- 1. Cut out the circle and rectangle.
- 2. Place the circle on top of the rectangle and fasten with a brad through the North Star (Polaris).
- 3. Set the month to the correct time and then go outside and find the Big Dipper by facing North and holding the Dipper Finder over head.

