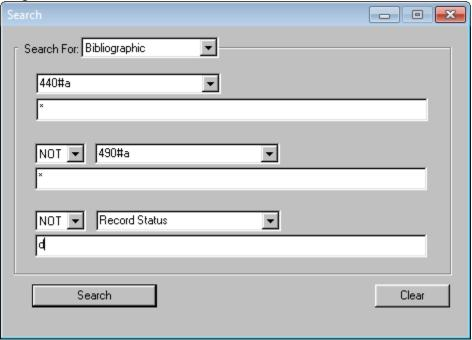
Fixing your Title Series Field

Please Note: Call the office to add the 490#a & 490#v to your Browsing Fields Columns in Cataloging for the Bibliographic Display.

Pulling up 440#a and Renaming it 490#a (for records that do NOT have a 490#a)

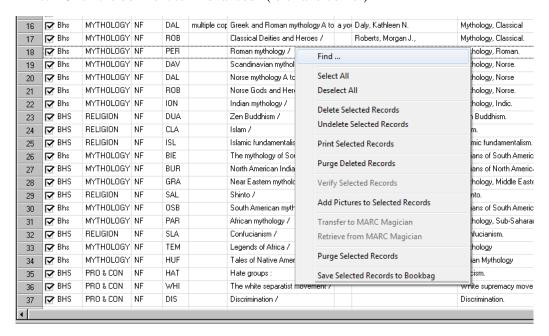
STEP 1

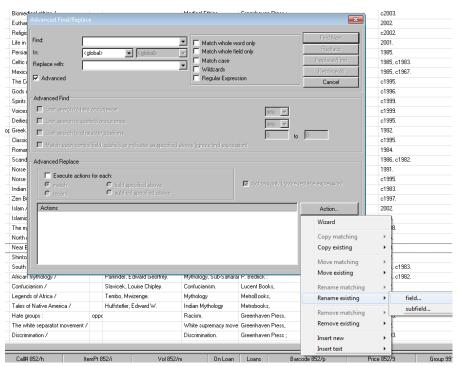
- 1. Open M3 Cataloging
- 2. Edit Search
- 3. Use the following search criteria



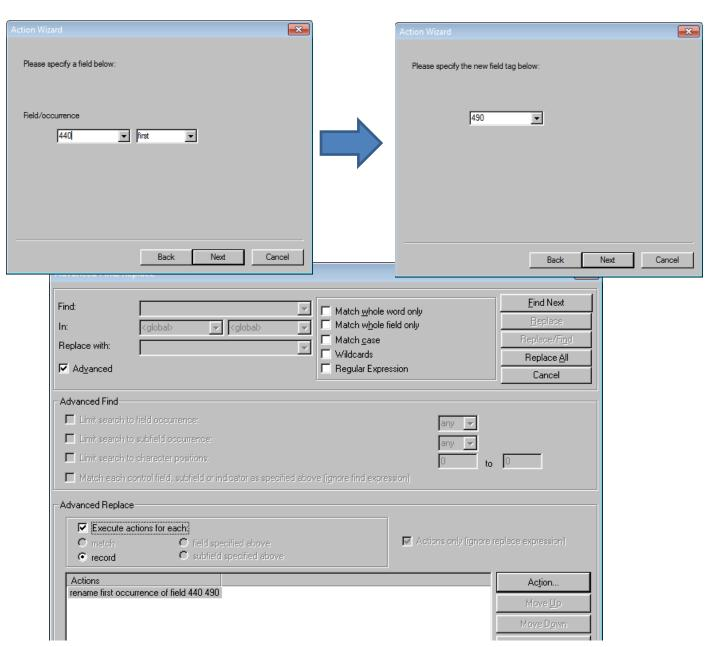
4. At the results screen:

- a. Right Click Select ALL
- b. Right Click Find
- c. Click the box next to "Advanced" (left hand corner)





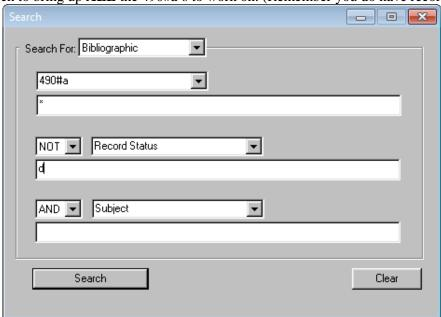
- 5. Click the **ACTION** button
- 6. Select "RENAME EXISTING FIELD
- 7. Field/occurrence is: **440**
- 8. New field tag is: **490**
- 9. Click "Execute actions for each:" box
- 10. Click **REPLACE ALL** button



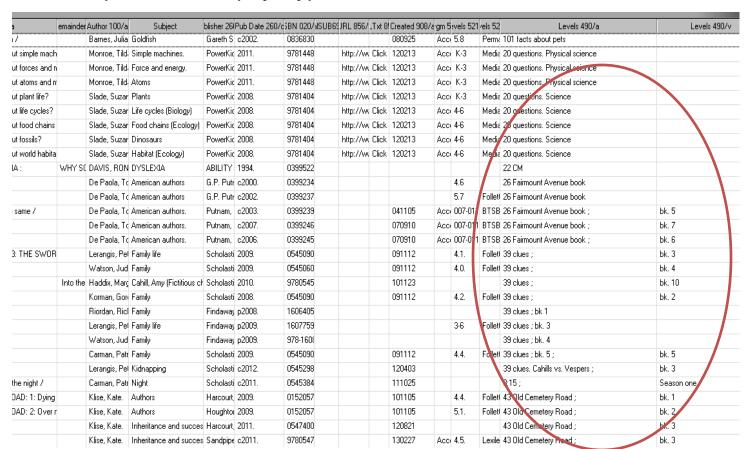
STEP 2

After you have re-named those 440's.

1. **REDO** your search to bring up **ALL** the 490#a's to work on. (Remember you do have records that are correct)



2. **SORT** by Column 490#a once you pull up your results



Now you can start to go through and start to examine and cleanup/delete the information shown.

Then start to plan out how you'd like to tag chunks of your collection so that people can easily pull up things that relate to various parts of the curriculum. See examples on the next page.

Ex. DVD/VT – ELA \ DVD/VT – Social Studies \ DVD/VT – Science Grade 7 Social Studies Connection Grade 4 Math Connection

You can have more than one 490 Field. They work independent of each other.









[videorecording] / Disney; produced in association with the National Science Foundation; KCTS Seattle; Rabbit Ears Productions; directed by Erren Gottlieb, James McKenna.

Elk Grove Village, Ill.: Disney Educational Productions, c2004. 1 videodisc (26 min.):

Bill Nye the science guy

DVD/VT - Science



